New York State Testing Program

2022 Grades 3–5 Mathematics Short- and Extended-Response Writing Field Tests

Teacher's Directions for Paper-Based Field Testing May 23–June 3, 2022



THE UNIVERSITY OF THE STATE OF NEW YORK Regents of The University

LESTER W. YOUNG, JR., Chancellor, B.S., M.S., Ed.D	Beechhurst
JOSEPHINE VICTORIA FINN, Vice Chancellor, B.A., J.D.	Monticello
ROGER TILLES, B.A., J.D.	Manhasset
CHRISTINE D. CEA, B.A., M.A., Ph.D	Staten Island
WADE S. NORWOOD, B.A	Rochester
KATHLEEN M. CASHIN, B.S., M.S., Ed.D	Brooklyn
JAMES E. COTTRELL, B.S., M.D	New York
JUDITH CHIN, B.S., M.S. in Ed.	Little Neck
BEVERLY L. OUDERKIRK, B.S. in Ed., M.S. in Ed	Morristown
CATHERINE COLLINS, R.N., N.P., B.S., M.S. in Ed., Ed.D.	Buffalo
NAN EILEEN MEAD, B.A., M.A	Manhattan
ELIZABETH S. HAKANSON, A.S., B.A., M.S., C.A.S	Syracuse
LUIS O. REYES, B.A., M.A., Ph.D	New York
SUSAN W. MITTLER, B.S., M.S.	Ithaca
FRANCES G. WILLS, B.A., M.A., M.Ed., C.A.S., Ph.D	Ossining
RUTH B. TURNER, BSW, LCSW, M.Ed.	Rochester
ARAMINA VEGA FERRER, B.A., M.S. in Ed., Ph.D.	Bronx

Commissioner of Education and President of the University

BETTY A. ROSA, B.A., M.S. IN ED., M.S. IN ED., M.ED., ED.D.

Senior Deputy Commissioner, Office of Education Policy

JAMES N. BALDWIN

Deputy Commissioner, Office of P12 Instructional Services

KIMBERLY YOUNG WILKINS

Assistant Commissioner, Office of State Assessment

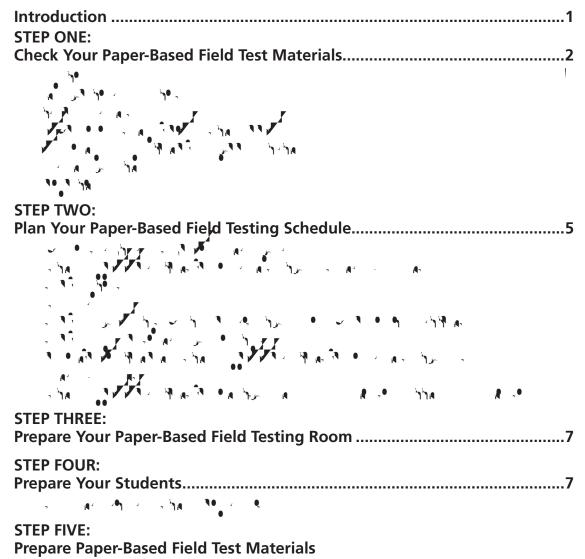
STEVEN E. KATZ

Director, Office of State Assessment

ZACHARY WARNER

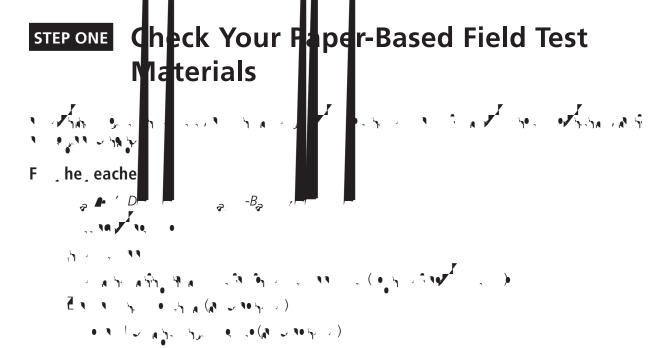
1	n and a second
н н. 1. (д.	τ
2022	x . V

Table of Contents



It is important to read all of Steps One-Five and the pertinent gradelevel information in Step Six prior to administering the field test.

Field test booklets must be kept secure. You are not to discuss the field test, show it to anyone, or photocopy the materials, as the security of the field test could be breached. However, school personnel



F each t den

Seč į

Unat_h i ed Ma_e ial

St den Chea ing

P ç ing

STEP TWO Plan Your Paper-Based Field Testing Schedule

Read the *Teacher's Directions for Paper-Based Field Testing* in its entirety prior to administering the field test.

Pa e -Ba ed Field Te F ma and Sched le

Te ing common da in f St den i h lit and 504 Pla ••*) MA 1 רירי איזיע איזיע איזיע ٦. vZ א^יר ר' או P у В_р Use of Scrib în | •_-•. - -- **r**h -B_ **'**14 ->-2 Test Read: 🔔 🦒 🧳 ٩... • . • · . . . ha -- 5- 1A 1771 PA Ue fMa hema ic Sa ia Badihade Te Baille Elijin **1** 15 U e f Calic la and O h De ice A 1A 11 . 1 1 15 'n., ארי דאי לא איי איי איי npt 🖪 f <u>5</u>t der h P and 504 Plan M e Inf majin n Te in Acc mm dai A •• ,m,m ำ ก่าส์ - 1 a 1 a **A** 2 A han 1. 5 - 1A 19 41 4 A. , (°,) 1 📭 🖌 Te ing cc in da i n f Engli h Lang ge La ne PAR A A , • (,) _A **n F** • , , A $[\mu^{2},\mu^{2}] \in \mathcal{F}_{h}$ • A 32-**A** -B_2 -2 2

Prepare Your Paper-Based Field STEP THREE **Testing Room**

STEP FOUR Prepare Your Students

المراجع

U e S anda di ed Te ing P ced e


 $\frac{1}{2} \sum_{i=1}^{N} \frac{1}{2} \sum_{i=1}^{N} \frac{1$

STEP FIVE Prepare Paper-Based Field Test Materials

Bigahical Daaand Label



۲۵ اور ۱۱ اور ۲۰ میلاد و ۱۱ میلود در اور ۲۰ میلود. ۲۰ میلود اور ۲۰ میلود در ۲۰ میلود در ۲۰ میلود در ۲۰ میلود در ۲۰



Y You must write your answers directly in your field test booklet in the space provided for the question. You may not use additional paper for your answers. Write your

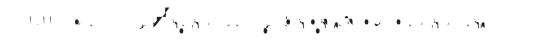
answer clearly and legibly. It is important to show all your work when asked as well as your final answer in your field test booleet. If you make a mistake, erase it completely or drave a line through it. Use orly a No. 2 pencil. You may not use a pen or the hlighter to record any of your answer.


When you see the words GC + Nat the k ttom of a field test booklet page, given bit next pige. When you come to the work STO?, you have reached the end of the fie tent. You may go pack and theory your vork. When you are finished, please pose yo field tent booklet.

Are there any questions?









SAY Here are some suggestions to help you do your best:

Read each question carefully and think about the answer before writing your response.

You have been provided with mathematics tools (a ruler and a protractor) and a reference sheet to use during the test. It is up to you to decide when each tool and the reference sheet will be helpful. You should use mathematics tools and the reference sheet whenever you think they will help you to answer the question.

Be sure to show your work when asked.


2

2

SAY You must write your answers directly in your field test booklet in the space provided for the question. You may not use additional paper for your answers. Write your answer clearly and legibly. It is important to show all your work when asked as well as your final answer in your field test book et. If you make a mistake, erase it completely or draw a line through it. Use or y a No. 2 pencil. You may not use a pen or highlighten to record any of your answer.

♣, _"

When you see the words GC . Not the bottom of a field fest booklet page, go on a the next page. When you come to the work STOP, you have reached the end of the ield tent. You may go patk and the or your york. When you are finished, please close you field tent booklet.



Field test booklets must be kept secure. You are not to discuss the field test, show it to anyone, or photocopy the materials, as the security of the field test could be breached. However, school personnel may make photocopies of this *Teache ' Dí ec í* if additional copies are needed.



2022 Grades 3–5 Mathematics Field Tests Teacher's Directions for Paper-Based Field Testing May 23–June 3, 2022

